



### Enhanced Narrowband Signal Detection and Estimation with a Synthetic Antenna Array for Location Applications

Ali Broumandan

Position, Location And Navigation (PLAN) Group University of Calgary 2 October, 2009

**ION Alberta Lunch Meeting** 



## Outline

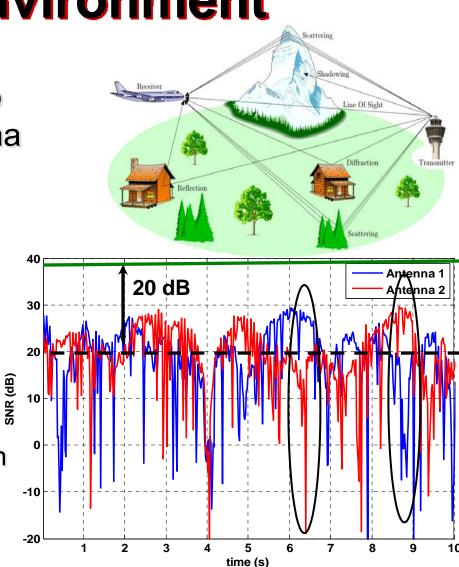
- Motivation and applications of antenna array systems
- Signal detection challenges in fading environments
- Signal detection performance by using a static antenna
- Signal detection performance by utilizing a moving antenna
  - Analysis of processing gain in uncorrelated Channel
  - Analysis of processing gain in correlated Channel
- Data collection and performance verification
- Conclusions



# Applications of Antenna Array in Multipath Environment

- In a dense multipath scattering environment, fading appears to be a random function of antenna location
- To reduce the fading margin required, the receiver can use multiple spatially separated antennas
- Spatial diversity
  - Assume 4 branch diversity system

 $P_1(10 \ dB) = 9.5 \times 10^{-2}$  $P_4(10 \ dB) = 8.2 \times 10^{-5}$ 

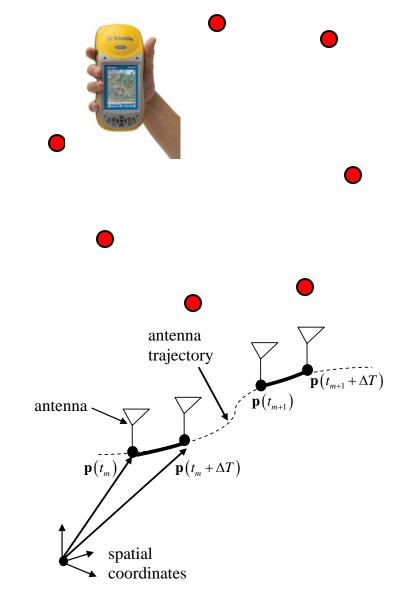




## **Synthetic Array Concept**

- The size of the antenna array is incompatible with the small size of the handheld receiver
- The only means of realizing the potential spatial processing is to move antenna
- For a direct comparison with the stationary antenna, the constraint

$$T = M \Delta T$$



4 / 18 Enhanced Narrowband Signal Detection and Estimation with a Synthetic Antenna



## **Problem Definition in Dense Fading**

- Consider a single channel handheld receiver detecting narrowband signals in Rayleigh fading
- Static Antenna
  - Signal coherency is maintained
  - Signal will be subject to statistically large fading losses
- Moving Antenna
  - The coherency of the signal is decreasing leading to processing losses
  - The spatial diversity contained in the snapshot data more than compensates for this loss
- Evaluating processing gain by moving an antenna instead of keeping it stationary in Rayleigh fading
- Comparing the detection performance of Estimator-Correlator (EC) with that of Equal Gain (EG) combiner





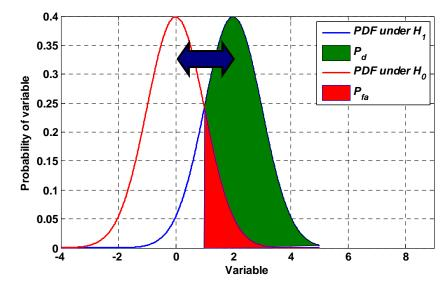
## **Detection Problem**

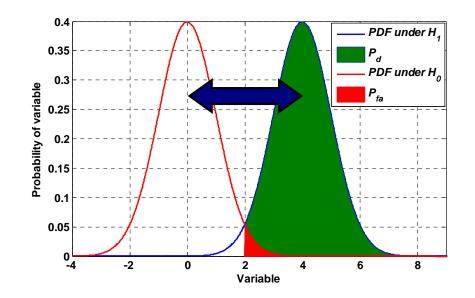
 The optimal detection processing based on the log likelihood Ratio Test (LRT) chooses H<sub>1</sub> if

$$L(\mathbf{x}) = \frac{p(\mathbf{x} \mid H_1)}{p(\mathbf{x} \mid H_0)} > \gamma$$

 The LRT reduces to the Estimator-Correlator (EC) formulation resulting in a sufficient statistic given as

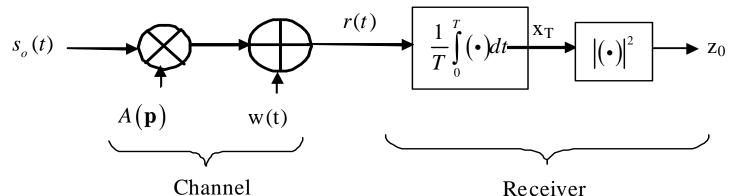
$$z_{EC} = \mathbf{x}^{H} \mathbf{C}_{\mathbf{s}} \left( \mathbf{C}_{\mathbf{s}} + \sigma^{2} \mathbf{I} \right)^{-1} \mathbf{x}$$







## **Signal Detection by a Static Antenna**



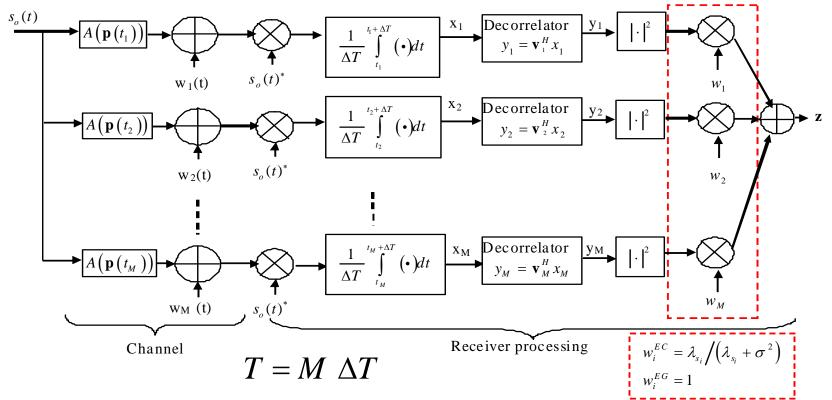
• The optimal NP detection processing is

$$z_0 = |x_T|^2, \ x_T = \int_0^T r(t) s_o(t)^* dt$$

- The average signal to noise ratio,  $\rho$  given as  $\rho \equiv \frac{T\sigma_A^2}{N_o}$
- The Detection performance can be represented by

$$P_{fa} = \exp(-\gamma), P_{det} = \exp\left(\frac{-\gamma}{(1+\rho)}\right) \qquad \rho = \frac{\ln(P_{fa})}{\ln(P_{det})} - 1$$

#### **Signal Detection by a Moving Antenna**



- In correlated Rayleigh fading the optimum detector in Gaussian signal and noise model is Estimator-Correlator (EC)
- The test statistics is  $z_{EC} = \sum_{m=1}^{M} \frac{\lambda_{s_m}}{\lambda_{s_m} + \sigma^2} |y_m|^2$   $z_{EG} = \sum_{m=1}^{M} |y_m|^2$

#### Synthetic Array Detection Performance in Uncorrelated Rayleigh fading

- In uncorrelated Rayleigh the optimum detector in Gaussian model is EG combiner
- The test statistics is

$$z_1 = \sum_{m=1}^M \left| x_m \right|^2$$

Detection performance

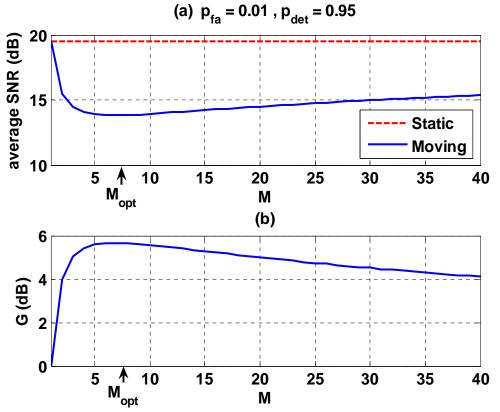
$$P_{fa} = Q_{x_{2M}^2}(\gamma) \qquad P_{det} = Q_{x_{2M}^2}\left(\frac{\gamma}{\frac{\rho}{M}+1}\right)$$

where

$$Q_{x_{2M}^2}(x) = \exp\left(-\frac{1}{2}x\right) \sum_{k=0}^{M-1} \frac{(0.5x)^k}{k!}$$

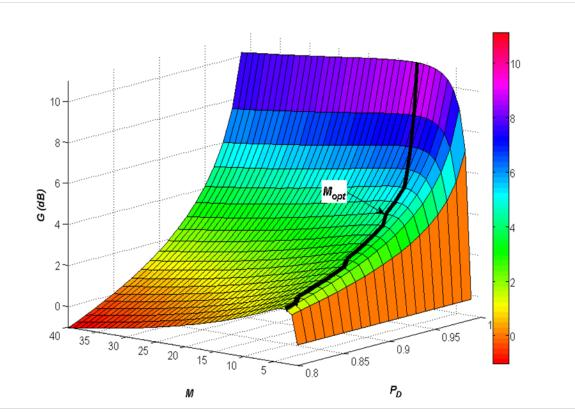


#### Required SNR and Processing Gain for Stationary and Moving Antenna



- Average required SNR for static and moving antenna is compared as a function of the target parameters with several values of M
- G is the processing gain which is defined by  $G = 10 \log(\rho_s / \rho_m)$

## Processing Gain of the Synthetic Antenna Array



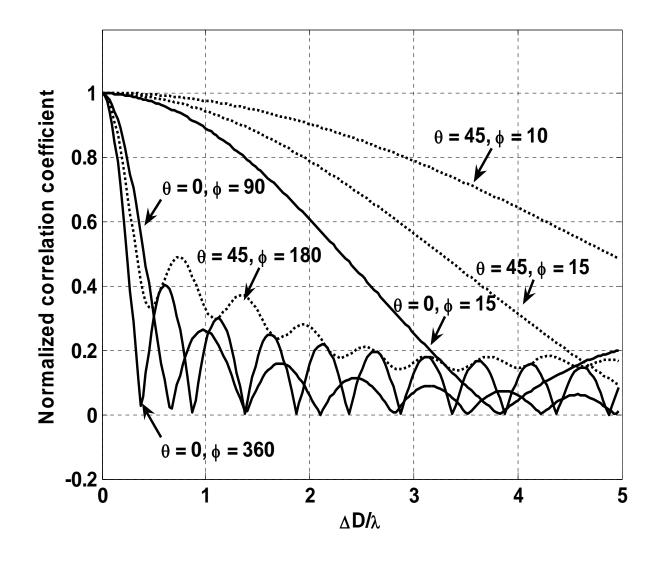
- Synthetic array gain with respect to static antenna versus P<sub>D</sub> and M for P<sub>FA</sub>=0.01
- The black line represents the optimum M as a function of  $P_D$

### **Channel Correlation Coefficient**

- The received signal
  - $s(t) = A(\theta) s_o(t)$
- The correlation coefficient can be defined by

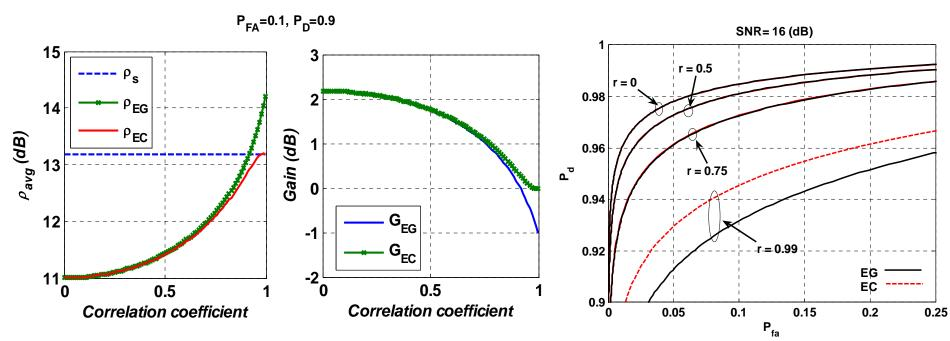
$$C_s = \alpha \Psi$$

 where θ is mean of Angle of Arrival and Φ is angle spread





## Performance of EC and EG in Correlated Rayleigh



- Required SNR and equivalent gain of the dual antenna relative to the signal antenna processing schemes
- EC has better or identical performance as the static antenna

- ROC curves versus *r* for
  given SNR=16 dB and *M=2*
- For moderate correlation coefficient performance of EG and EC are almost identical

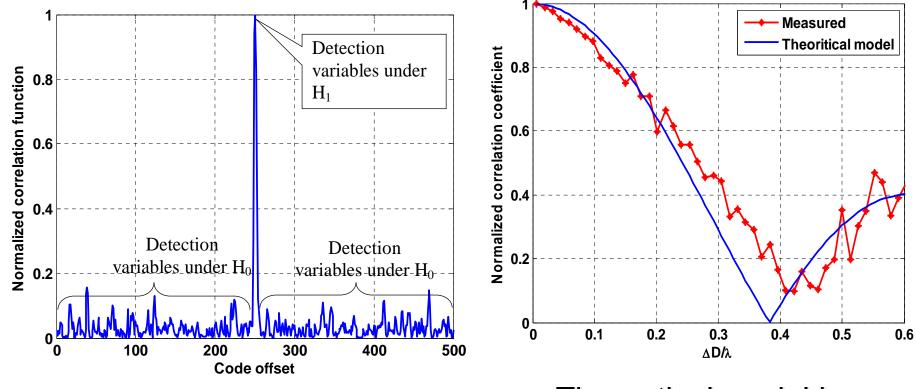
### **Indoor Data Collections**



- GPS L1 C/A code
- Data collection in different indoor environments
- Linear moving table is used to realize the synthetic array
- The antenna was moved by 2 cm/s



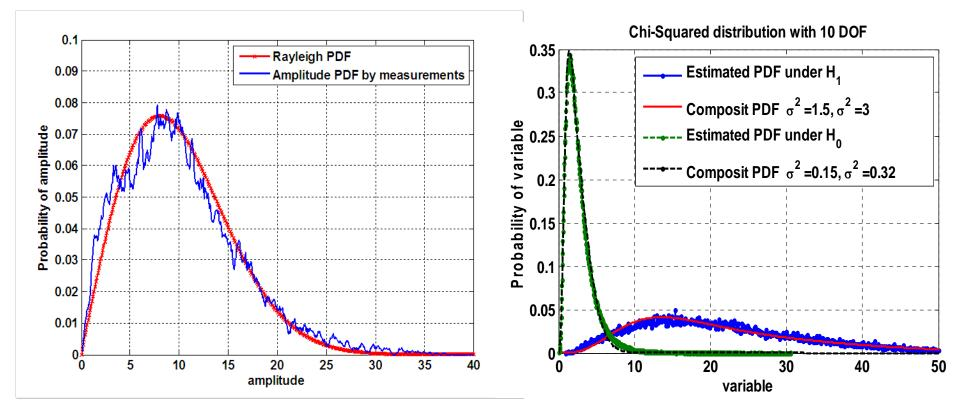
## **Correlation Functions and Indoor Channel Correlation Coefficient**



 Detection variables used for estimating PDF under H<sub>0</sub> and H<sub>1</sub>

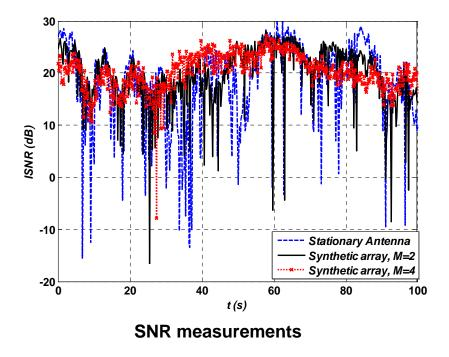
- Theoretical model is  $J_0(2\pi\Delta D/\lambda)$
- ΔD is antenna spacing and λ is the wavelength

## Indoor GNSS Channel Measurements and Verification

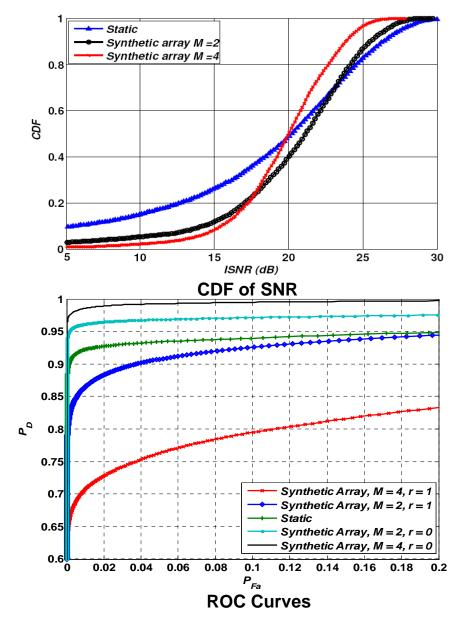


 PDF of the receiver signal amplitude and theoretical Rayleigh PDF fit  Theoretical and measured PDF under H<sub>0</sub> and H<sub>1</sub> states

### **Detection Performance**



- Synthetic array reduces the fading effect
- ROC performance of the synthetic array is higher than the static antenna



## Conclusions

- The detection performance of a narrow bandwidth wireless signal subjected to Rayleigh fading has been considered for a single antenna handheld receiver
- Of specific interest was to determine the merits of moving the antenna while capturing the signal that provides diversity gain
- It was shown that substantial processing gains are possible by moving the antenna
- Substantial processing gains are possible by moving the antenna
- Experimental measurements were done to verify the assumption of the Rayleigh fading and also to verify the calculated processing gain
- Good agreement between the experimental and theoretical results was obtained